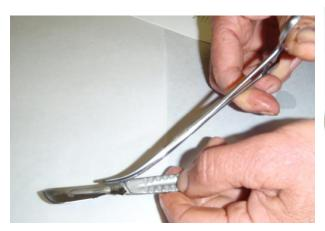
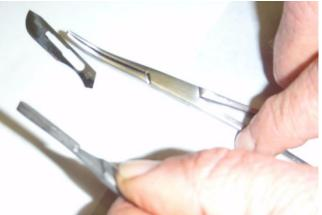


Preparing Spay Packs

A. Clean instruments:

- 1. **Put all instruments in open position**. This is very important as autoclave heat will damage instruments in closed position.
- 2. Remove scalpel blades place blades in cold sterile solution tray.



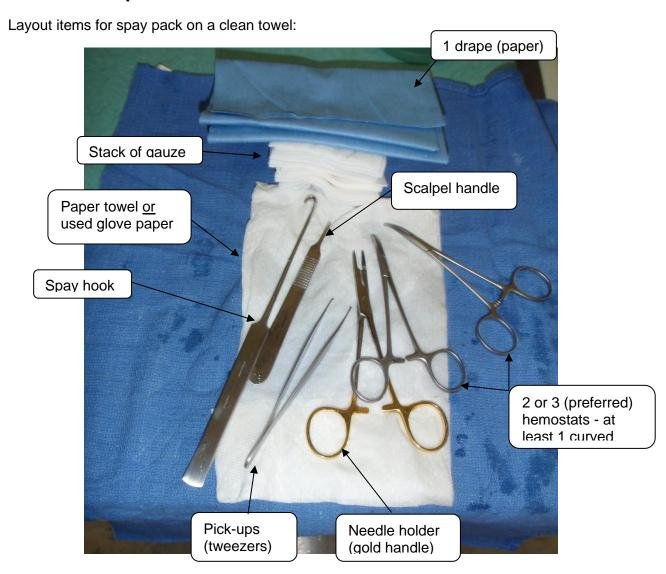


- 3. Place fine suture material in dry tray.
- 4. Wash instruments in soapy water. Use toothbrush to clean, especially serrations and hinge areas. Wash out blade slot.
- 5. Rinse well with tap water while opening and closing hinges.



Preparing Spay Packs

B. Assemble pack:





Preparing Spay Packs

C. Fold pack closed:



